

SLIDE SEMI-FLUSH 16

Our answer to repeated requests for a flush mount fixture landed us with Slide, a trilateral form designed to sit close to the ceiling while standing apart. A linenclad shade connects to an elegant bent brass arm by a pivoting joint that allows Slide to be set at a variety of angles.

CARE | Clean lamp shade with compressed air, using a dry microfiber cloth or lint roller if necessary. Brass components can be cleaned using a soft, dry dust cloth, using gloves to protect wax finish.

DIMENSIONS/WEIGHT

Variable depending on orientation Typ 16.5" x 16.5" x 14" 2 lbs

BULB/ TECHNICAL SPECS

E26 G25 LED 6W DTW bulb 2700K-1800K, 90+CRI, 480 Lumens Bulb lifespan 15K hours 7W, 2700K, 800 Lumens 90+CRI, bulb option available

CERTIFICATION

UL, cUL JA8 Compliant

J-BOX SPECS Connects to J-Box with ceiling cutout under 5" DIA

VOLTAGE 120V/220V

FINISH OPTIONS

Brass Black Satin Nickel

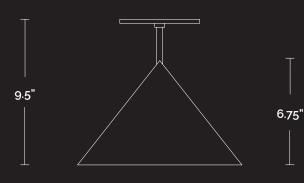
DIMMABILITY

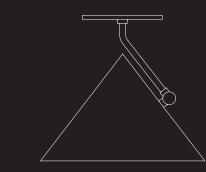
CL Dimmers Recommended Dims to 10% Recommended Models: Lutron Diva: DVCL-153P Lutron Skylark: SCL-153P Lutron Maestro: MACL-153M

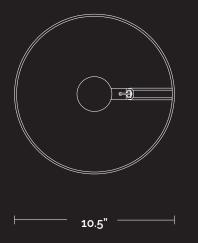


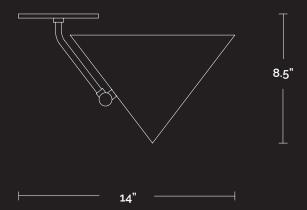
RAVENHILL STUDIO 323. 977. 8532 contact@ravenhillstudio.com











SLIDE SEMI-FLUSH 10

Our answer to repeated requests for a flush mount fixture landed us with Slide, a trilateral form designed to sit close to the ceiling while standing apart. A linenclad shade connects to an elegant bent brass arm by a pivoting joint that allows Slide to be set at a variety of angles.

CARE | Clean lamp shade with compressed air, using a dry microfiber cloth or lint roller if necessary. Brass components can be cleaned using a soft, dry dust cloth, using gloves to protect wax finish.

DIMENSIONS/WEIGHT Variable depending on orientation

Typ 10.5" x 10.5" x 9.5" 1.5 lbs

BULB/ TECHNICAL SPECS

E12 G16.5 LED 4W DTW bulb 2700K-1800K, 90+CRI, 400 Lumens Bulb lifespan 15K hours 5W, 2700K, 450 Lumens 90+CRI, bulb option available

CERTIFICATION

UL, cUL CE upon request JA8 Compliant

J-BOX SPECS

Connects to J-Box with ceiling cutout under 5" DIA

VOLTAGE

120V 220V upon request

FINISH OPTIONS

Brass Black Satin Nickel

DIMMABILITY

CL Dimmers Recommended Dims to 10% Recommended Models: Lutron Diva: DVCL-153P Lutron Skylark: SCL-153P Lutron Maestro: MACL-153M



RAVENHILL STUDIO 323. 977. 8532 contact@ravenhillstudio.com